



Gourmet 1011 Vision

Electrical Supply

CODE: 925907630

Technical features

Seats: 80/160

Outside dimension: 715 L x 800 P x 1000 H mm

 Space between trays:
 65 mm

 Trays:
 10T GN 1/1

 Power:
 11 KW

 Weight:
 80 Kg

 Max temperature:
 270 ° C

Power supply: 400 V ~ 3PH + N + PE | 400 V ~ 2PH + N + PE | 230 V ~ 3PH + PE | 230 V ~ 1PH + N +

PE | 50-60 Hz

Equipment

Capacitive Touch screen 7" 6 Cooking modes 5 Fan speeds
LED lighting Core probe HACCP register

Pre-heating option Controlled steam injection (%) Inner and online collection of recipes

Cooling system Fan inversion system Multi-timer tray cooking end 10 Phases for cooking Multipoint probe Glass opening for cleaning

Delayed cooking programming Error reporting USB port

??

Accessories

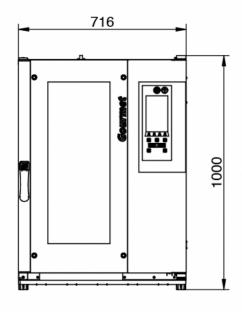
Cabinets, Blast chillers, Exhaust & draining, Cleaning & purification, Control tools, Stands & supports, Trays

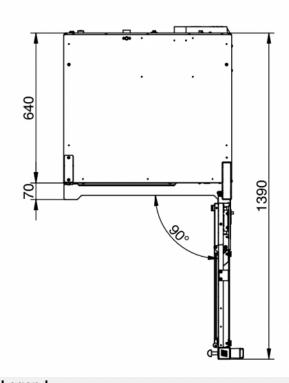


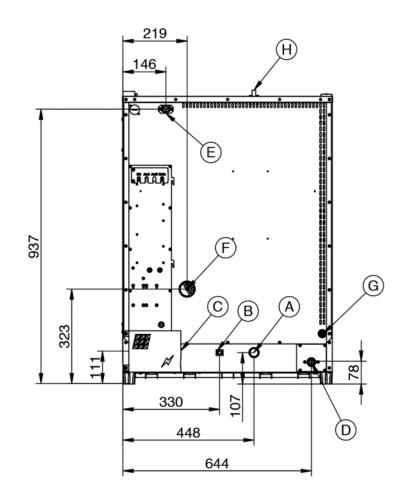


Gourmet 1011 Vision

Electrical Supply







Legend

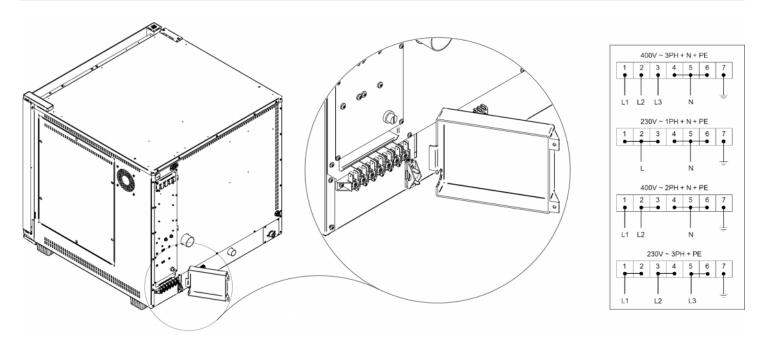
- A Drain liquid Ø 30mm
- B Equipotential terminal comb
- C Electric supply
- D Water inlet 3/4"
- E Extracting hood supply
- F Steam exhaust Ø 50mm
- G Inlet for washing kit Ø 8mm
- H Depressurizer Ø 12mm



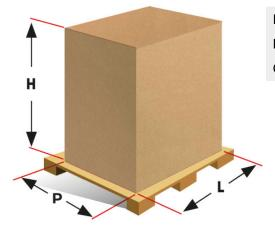
Gourmet 1011 Vision

Electrical Supply

Connections



Packaging



Packing size:	790 L x 870 P x 1140 H mm
Net weight:	87 Kg
Gross weight:	96 Kg